The Spot range.


1 design. 4 installation areas. For perfect light around the home.

A spot range with an uncompromisingly elegant design for illuminating modern architecture. For facades, driveways, access and garden paths, or the elegant illumination of dark garden areas.

All products are available in a Bluetooth Connect version for fast, wireless interconnection and configuration via the free app.











wirina.













90° infrared sensor



Max. reach 10 m



Twilight and time settings via app



180° horizontal 90° vertical



Spot ONE for pinpoint illumination



Spot DUO for flexible illumination of spaces



With the Spot WAY, no one will need to stumble around in the dark



Spot GARDEN ground floodlight for elegant light in your garden

Technical specifications

Power supply:	220 - 240 V / 50 - 60 Hz
Lamp	LED, replaceable
Lamp, included	7W/520lm/3000K
LED lamp GU10	included
Housing material	Aluminium

Ordering details		
Spot ONE (without sensor)	4007841	058623
Spot WAY (without sensor)	4007841	068677
Spot GARDEN (without sensor)	4007841	068660
Spot ONE Sensor		
Spot ONE Bluetooth Connect	4007841	058630
Spot DUO Bluetooth Connect	4007841	058654
Spot WAY Bluetooth Connect	4007841	058661
Spot GARDEN Bluetooth Connect	4007841	058685
Spot WAY NightAutomatic		
DUUL UMNULIN INIUITIAULUITIALL	. 400/041	030072

